Bourdon tube pressure gauge Stainless steel version Models 232.50, 233.50

WIKA data sheet PM 02.02











for further approvals see page 3

Applications

- With liquid-filled case for applications with high dynamic pressure loads or vibrations 1)
- For gaseous and liquid aggressive media that are not highly viscous or crystallising, also in aggressive ambience
- Process industry: Chemical/petro-chemical, power stations, mining, on- and offshore, environmental technology, machine building and general plant construction

Special features

- Excellent load-cycle stability and shock resistance
- All stainless steel construction
- German Lloyd approval
- Scale ranges up to 0 ... 1,600 bar



Bourdon tube pressure gauge model 232.50

Description

Design

EN 837-1

Nominal size in mm

63, 100, 160

Accuracy class

NS 63: 1.6 NS 100, 160: 1.0

Scale ranges

NS 63: 0 ... 1 to 0 ... 1,000 bar NS 100: 0 ... 0.6 to 0 ... 1,000 bar NS 160: 0 ... 0.6 to 0 ... 1,600 bar

or all other equivalent vacuum or combined pressure and vacuum ranges

1) Model 233.50

Pressure limitation

NS 63: Steady: 3/4 x full scale value

Fluctuating: 2/3 x full scale value Short time: Full scale value

NS 100, 160: Steady: Full scale value

Fluctuating: 0.9 x full scale value Short time: 1.3 x full scale value

Permissible temperature

Ambient: -40 ... +60 °C without liquid filling

-20 ... +60 °C gauges with glycerine filling 1)

Medium: +200 °C maximum without liquid filling

+100 °C maximum with liquid filling 1)

Temperature effect

When the temperature of the measuring system deviates from the reference temperature (\pm 20 °C): max. \pm 0.4 %/10 K of full scale value

Ingress protection

IP65 per EN 60529 / IEC 60529

WIKA data sheet PM 02.02 \cdot 12/2019





Standard version

Process connection

Stainless steel 316L (NS 63: 1.4571),

Lower mount (LM) or lower back mount (LBM), NS 63 centre back mount (CBM)

NS 63: G $1\!\!/_{\!\!4}$ B (male), 14 mm flats

NS 100, 160: G 1/2 B, 22 mm flats

Pressure element

Stainless steel 316L C-type or helical type

Movement

Stainless steel

Dial

Aluminium, white, black lettering, NS 63 with pointer stop pin

Pointer

Aluminium, black

Case

Stainless steel, with pressure relief at case circumference, 12 o'clock (NS 63) and on the back of the case (NS 100 and 160),

Scale ranges $\leq 0 \dots 16$ bar with compensating valve to vent case

Window

Laminated safety glass (NS 63: Polycarbonate)

Ring

Cam ring (bayonet type), stainless steel

Filling liquid (for model 233.50)

Glycerine 99.7 %

(Glyzerine 86.5 % for scale range $\leq 0 \dots 2.5$ bar)

Options

- Other process connection
- Sealings (model 910.17, see data sheet AC 09.08)
- Assembly on diaphragm seals see product review DS
- Measuring system Monel (model 26x.50, not with NS 160 back mount connection)
- Surface or panel mounting flange, stainless steel
- Panel mounting flange, polished stainless steel
- Triangular bezel, polished stainless steel, with clamp
- Ambient temperatures -40 °C: Silicone oil filling
- Limit indicator at NS 100 and 160, see data sheet SP 09.03
- Pressure gauge with switch contacts, see model PGS23.1x0, data sheet PV 22.02
- Pressure gauge with electrical output signal, see model PGT23.100/160, data sheet PV 12.04

Special versions

Gauges for ammonia plants (NS 100 and 160) With temperature scale for refrigerant R 717 (NH₃) in °C,

Scale ranges: -1 ... 0 ... 15 bar or -1 ... 0 ... 26 bar

Approvals

| Logo | Description | Country |
|-----------|--|-----------------------------|
| € | EU declaration of conformity ■ Pressure equipment directive PS > 200 bar, module A, pressure accessory ■ ATEX directive (option) Ignition protection type "c" - constructive safety | European Union |
| EH[Ex | EAC (option) Hazardous areas | Eurasian Economic Community |
| © | GOST (option) Metrology, measurement technology | Russia |
| 6 | KazInMetr (option) Metrology, measurement technology | Kazakhstan |
| - | MTSCHS (option) Permission for commissioning | Kazakhstan |
| (| BelGIM (option) Metrology, measurement technology | Belarus |
| • | UkrSEPRO (option) Metrology, measurement technology | Ukraine |
| | Uzstandard (option) Metrology, measurement technology | Uzbekistan |
| - | CPA (option) Metrology, measurement technology | China |
| GL | GL (option) Ships, shipbuilding (e.g. offshore) | International |
| - | CRN Safety (e.g. electr. safety, overpressure,) | Canada |

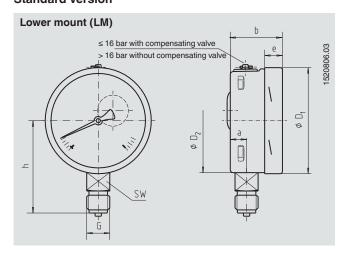
Certificates (option)

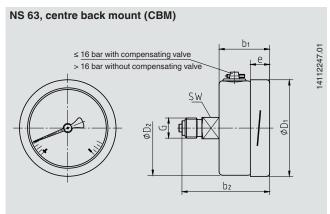
- 2.2 test report
- 3.1 inspection certificate

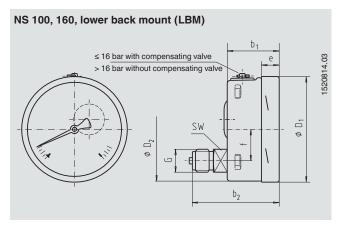
Approvals and certificates, see website

Dimensions in mm

Standard version







| NS | Dimensions in mm | | | | | | | | | | Weight in kg | | |
|-----|------------------|--------------------|--------------------|----------------|----------------|----------------|------|----|---------|------|--------------|--------------|--------------|
| | а | b | b ₁ | b ₂ | D ₁ | D ₂ | е | f | G | h ±1 | sw | Model 232.50 | Model 233.50 |
| 63 | 9.5 | 33 | 33 | 57 | 63 | 62 | 11.5 | - | G 1/4 B | 54 | 14 | 0.16 | 0.20 |
| 100 | 15.5 | 49.5 | 49.5 | 83 | 101 | 99 | 17.5 | 30 | G ½ B | 87 | 22 | 0.60 | 0.90 |
| 160 | 15.5 | 49.5 ²⁾ | 49.5 ²⁾ | 83 1) | 161 | 159 | 17.5 | 50 | G 1/2 B | 118 | 22 | 1.10 | 2.00 |

Process connection per EN 837-1 / 7.3

- Plus 16 mm with scale ranges ≥ 100 bar
 Plus 16 mm with scale range 1,600 bar

Ordering information

Model / Nominal size / Scale range / Connection size / Connection location / Options

© 2000 WIKA Alexander Wiegand SE & Co. KG, all rights reserved. The specifications given in this document represent the state of engineering at the time of publishing. We reserve the right to make modifications to the specifications and materials.

Page 4 of 4

WIKA data sheet PM 02.02 · 12/2019



WIKA Alexander Wiegand SE & Co. KG Alexander-Wiegand-Straße 30

63911 Klingenberg/Germany +49 9372 132-0 Fax +49 9372 132-406

info@wika.de www.wika.de